Rev. 7/28/2023

Overview

Standard prepared by:

Amy Patterson, Andrea Bartholomew

Data steward(s)

Amy Patterson, (502) 564-4970 ext. 4513 Andrea Bartholomew, (502) 564-4970 ext. 4722

Office(s)

Office of Special Education and Early Learning

Revision history:

July 28, 2023

Removed the "Exceptions" section on pg.9.

July 3, 2023

Added Classic View and Search Terms
Updated Special Education Resources for Using Infinite Campus (IC) Link

March 7, 2023

Updated Visuals.

January 3, 2023

Updated visuals
Updated table regarding Special Ed Status
Updated language for minimum information on Student Locator

May 1, 2020

Updated data stewards Updated links Update language regarding 5-year-olds in kindergarten.

September 10, 2018

Update with accessibility for 2018-19 school year.

Rev. 7/28/2023

Contents

Overview	
Standard prepared by:	
Data steward(s) Error!	Bookmark not defined.1
Office(s)	
Revision history:	
Description	3
Regulation citation(s)	3
Data use	3
Related ad-hoc filters and reports	3
Training	3
Section A – Referral Process from First Steps	
Clarification of Placement Codes for Ages 3-5	8
Exceptions:	8
General Instructions for Determining the Appropriate Placement	8
LRE Flowchart for Children Ages 3 – 5	11

Rev. 7/28/2023

Description

The purpose of the Special Education Data Standards document is to give Kentucky schools and districts a set of guidelines for entering data into the student information system. This document provides a series of screen shots and an explanation of the data elements required for state and federal reporting needs. Data standardization is important to ensure consistency in the data across schools in districts and across districts throughout the state.

Regulation citation(s)

The Kentucky Administrative Regulations

Data use

Data are used to meet Federal Reporting Requirements under Sec. 618 of the IDEA:

- December 1 Child Count Special Education Behavior/Safe Schools Report
- Consolidated Coordinated Early Intervening Services (CCEIS)
- Annual Determinations
- State Performance Plan/Annual Performance Report (SPP/APR)
 - Indicator 7: Preschool Outcomes
 - Indicator 12: Early Childhood Transition

Related ad-hoc filters and reports

- KY State Reporting
 - o IDEA Dec 1 Count Extract
 - SpEd_Evaluation_Detail
 - Preschool Enrollment Count
- KY State Reporting | KDE Reports
 - QA Preschool
 - o QA SPED
- Student Information | Reports
 - Caseload Summary Report

Training

Additional resources can be found on the <u>Special Education Resources for Using Infinite Campus (IC) webpage.</u>

Rev. 7/28/2023

Section A – Referral Process from First Steps

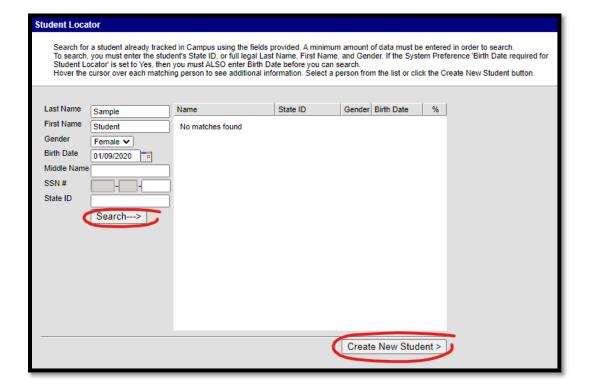
Campus View: Student Information | Student Locator

Search Terms: Student Locator

First Steps is Kentucky's early intervention program that provides services to families with children ages birth to 3 who have developmental disabilities. This program receives federal funds under the Infants and Toddlers section in Part C of the Individuals with Disabilities Education Act (IDEA). The IDEA also funds programs for preschool and school age children ages 3 to 21 with disabilities under Part B of the Act.

Enroll the student at the school they will or would attend if they qualify for services:

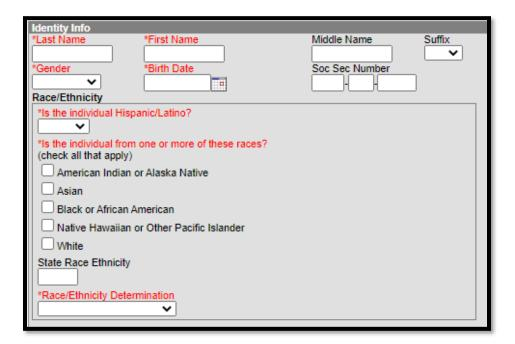
- 1. From the Index, click **Student Information | Student Locator**.
- 2. Enter the appropriate search criteria: at minimum first name, last name, gender, or birthdate.
- 3. Click Search.



- 4. The student will most likely not show up in the locator; if not click **Create New Student**.

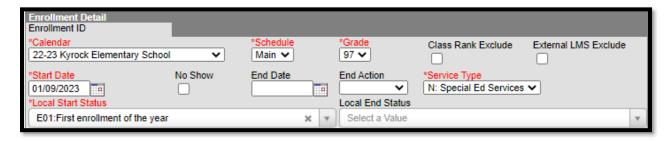
 *NOTE: If possible, matches are found, hover the mouse cursor over each student to view additional details.
- 5. This process will create a new State ID for the student.

Rev. 7/28/2023



Enter the required data elements.

- Last Name
- First Name
- Gender
- Birth Date
- Race/Ethnicity



- Calendar: This will default to the current school calendar.
- **Schedule:** If the school only has one schedule, assign the student to the schedule named "Main". If the school has multiple schedules, the student must be assigned to a schedule designated for preschool students.
- **Grade:** 97=2-year-old; 98=3-year-old; 99=4-year-old
 - *NOTE: This should correspond to the student's age as of August 1st.
 - **NOTE: The following grade codes should NOT be used: 95=infant; 96=1-year-old. If these students are enrolled in the program, you will **not** receive any funding for them.
- **Start Date:** Enter the date the student will be evaluated; this date may change later as to the date services begin.

Rev. 7/28/2023

- **Start Status:** Select "E01: First enrollment of the year".
- **Service Type:** If a student is transitioning from First Steps, they should be enrolled with a Service Type of "N: Special Ed Services Only" until eligibility is established.
 - After eligibility is established, the student's enrollment should be ended, and a new enrollment should be created with a Service Type of "N".
 - If a student does not qualify, the enrollment should be ended with a withdraw type of CO1.
- Click Save.

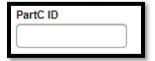
Classic View: Student Information | General | Enrollment Tab | State Reporting Fields

*NOTE: Do not select the State Exclude check box; uncheck if checked.



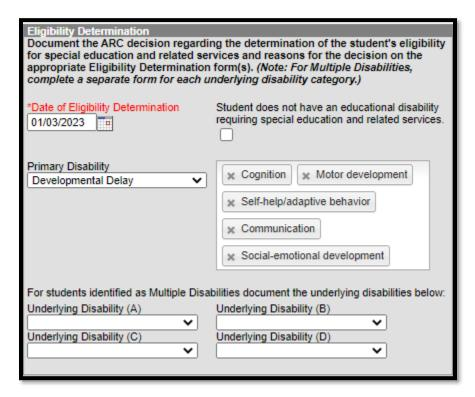
Classic View: Student Information | General | Enrollment Tab | Special Ed Fields

Enter student's Part CID - this will be the student's TOTS number.



Create a new <u>KY Evaluation/Eligibility Determination</u> document and complete the <u>Eligibility</u> <u>Determination</u> editor.

Rev. 7/28/2023



- If the student has an enrollment **Service Type** of "P: Primary", there is **no longer** a need to change the **Enrollment Start Date** to reflect the date the student begins receiving services, i.e., the start date of the KY IEP.
- If the student was receiving interventions at home or through an itinerant basis and is found eligible for special education services, end date the enrollment record with a **Service Type** of "N: Special Ed Services" and create a new enrollment record with a **Service Type** of "P: Primary". The enrollment End Status code would be "W01: Transferred to another enrollment in same school". The new enrollment Start Status would be "R01: Transferred from another enrollment in same school".
- If parents refuse special education services, select "ER: Eligible Parents Refused". If student is determined ineligible, select "N: Not Eligible". In both cases, end date the enrollment as of the evaluation date and select an **End Status** of "CO1: Close of Year". This should also be documented in the Conference Summary.
- If parents refuse services, the IEP does not need to be implemented by the student's third birthday.
- If the parent later decides to pursue special education in the future, this should be conducted as an initial referral.

Clarification of Placement Codes for Ages 3-5

- 1) By December 1, annually, a district will determine if its preschool program for the following school year is a Regular Early Childhood Program or a Special Education Early Childhood Program. This determination is based on the answer of these two questions:
 - a. Is the early childhood program designed for typically developing same aged peers?
 - b. Are the majority of the children ages 3 through 5 currently enrolled in the preschool program students without IEPs? (*This count includes all children ages 3 through 5 in preschool. Do NOT include kindergarten students.*)
- 2) If the district can answer yes to <u>both</u> of these questions, its preschool program is defined as a Regular Early Childhood Program until March 1 of the following school year, otherwise the program is defined as a *Special Education Early Childhood Program*.
- 3) The district reports this Program Determination on the annual GMAP application on March 31.
- 4) LRE Settings should be based on the Program Determination described above in effect on the date of the ARC.
 - a. For districts that have determined their Preschool Program is a *Regular Early Childhood Program*, the LRE Settings for children ages 3 through 5 in preschool will typically be either **3A1**, **3A2**, **3B1**, or **3B2**.
 - For districts that have determined their Preschool Program is a Special Education Early Childhood Program, the LRE Settings for children ages 3 through 5 in preschool will typically be either 3S - Separate Class, 3U - Separate School or 3F - Residential Facility.

General Instructions for Determining the Appropriate Placement

With the December 1, 2010, Child Count, the Individuals with Disabilities Education Act has changed the settings designated for children and youth with disabilities in preschool. Below is a listing of the placement options.

1. The first factor to consider is whether the child is attending a Regular Early Childhood Program as defined below:

Regular Early Childhood Program is a program that is designed for typically developing children ages 3-5 and is not specifically or primarily designed for children with disabilities and includes (at the time of the placement decision) a majority of at least 50% of nondisabled children (i.e., children without an IEP). This may include Head Start, state-funded preschool classes, private preschools, and group child development centers or childcare.

If a child is attending a Regular Early Childhood Program, he/she is to be reported in one of the boxes labeled **3A1**, **3A2**, **3B1**, or **3B2**.

Rev. 7/28/2023

Children attending a Regular Early Childhood Program are classified into two subcategories.

- 3A: Those attending a Regular Early Childhood Program at least 10 hours per week and
- 3B: Those attending a Regular Early Childhood Program less than 10 hours per week

If the child attends a Regular Early Childhood Program at least 10 hours per week, the child must be reported as to whether he/she is receiving the majority of their special education and related services in the Regular Early Childhood Program (3A1) or in some other location (3A2).

If the child attends a Regular Early Child Program for less than 10 hours per week, the child must be reported as to whether he/she is receiving the majority of their special education and related services in the Regular Early Childhood Program (3B1) or in some other location (3B2).

*Note:

Q: How should states report children receiving the majority of special education and related services in a location other than the child's classroom but within the same building?

Students Considered as Receiving Services in the Regular Early Childhood Program A: Special education and related services delivered to the child in the course of daily activities and routines in which all children in the classroom participate (e.g., "circle time," "learning centers") would be considered as being received in the Regular Early Childhood Program.

(See EDFacts, FS089.)

Students Not Considered as Receiving Services in the Regular Early Childhood Program A: Services delivered in a location that removes the child from the opportunity to interact with nondisabled children. These include, but are not limited to:

- services delivered in a 1:1 therapeutic setting.
- services in a small group comprised solely of children with disabilities whether
 or not they are provided in another location within the building where the
 regular early childhood program is located.

(See EDFacts, FS089.)

2. If the child is NOT attending a Regular Early Childhood Program, then it must be determined if the child is attending a Special Education Program or receives services through some alternative option. A Special Education Program is a program designed specifically or primarily for children with disabilities ages 3-5 and includes less than 50% nondisabled children. Special Education Programs include separate special education classrooms in regular schools, childcare facilities, hospital facilities on an out-patient basis, and other community based settings. Other Early Childhood Special Education Programs include

Rev. 7/28/2023

Separate Schools and Residential Facilities that are designed specifically or primarily for children with disabilities ages 3-5.

If a child attends a Special Education Program in a class intended primarily for children with disabilities and does not also attend a Regular Early Childhood Program, report this child as a Special Education Program – Separate Class (3S) placement.

If a child attends a Special Education Program in a day school designed specifically for children with disabilities and does not also attend a Regular Early Childhood Program, report this child as a Special Education Program – Separate School (3U) placement.

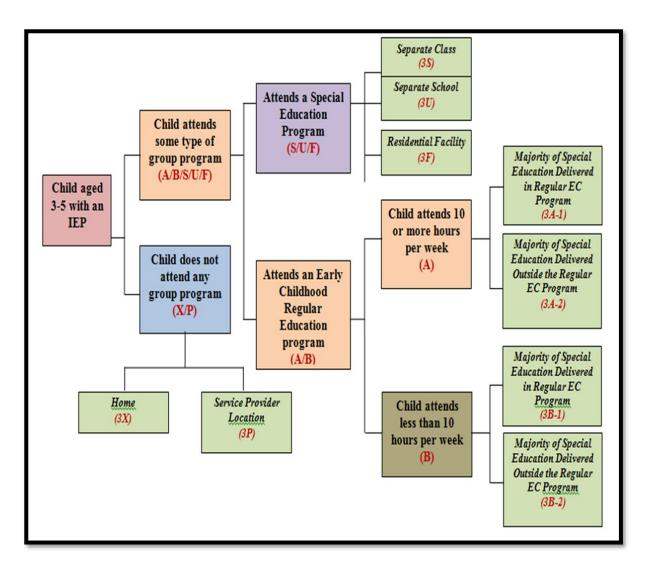
If a child attends a Special Education Program in a residential school or residential medical facility on an inpatient basis and does not also attend a Regular Early Childhood Program, report this child as a Special Education Program – Residential Facility (3F) placement.

3. If a child is not attending either a Regular Early Childhood Program or a Special Education Program, select the category of program that best represents the specific environment in which the child receives the majority of their special education and related services. These Other Environments (3X/3P) include either the Home (3X) or a Service Provider Location (3P).

If a child receives their special education and related services in the principal residence of the child's family or caregivers and does not also attend either a Regular Early Childhood Program or a Special Education Program provided in a separate class, separate school, or residential facility, report this child as a Home (3X) placement.

If a child receives all of their special education and related services in a Service Provider Location or some other location that is not in any other category and does not also attend either a Regular Early Childhood Program or a Special Education Program and also did not receive special education and related services in the home, report this child as a Service Provider Location (3P) placement. A Service Provider Location includes services provided in a private clinician's offices, clinician's offices located in school buildings and hospital facilities on an outpatient basis. This includes students who come to the school for speech services only and do not meet the criteria for attending either a Regular Early Childhood Program or a Special Education Program.

LRE Flowchart for Children Ages 3 – 5



Rev. 7/28/2023

Setting: From the drop list, select the appropriate LRE description. LRE settings are based upon student's age as of December 1st.

Code		
3A1	10 hours or more in a regular early childhood program per week	Majority of special education and related services provided within the early childhood program
3A2	10 hours or more in a regular early childhood program per week	Majority of special education and related services provided in another location
3B1	Less than 10 hours in a regular early childhood program per week	Majority of special education and related services provided within the early childhood program
3B2	Less than 10 hours in a regular early childhood program per week	Majority of special education and related services provided in another location
3F	Special Education Program	Residential Facility
3P	Special Education Program	Service Provider Location
3S	Special Education Program	Separate Class
3U	Separate School	
3X	Home	

Rev. 7/28/2023

Code descriptions are located below.

Special Ed Status: From the drop list, select the option that defines the student's status within the special education process at a specific school location and assists in the determination as to whether this student will be included in the school's December 1st Child Count.

Code	Title	Description
Α	Active	Student is actively enrolled in special education.
AR	Active/Referred	Student is already enrolled in special education and is being referred for another reason (e.g., student currently identified as Speech or Language Impaired and in the reevaluation process for another categorical disability area).
ER	Eligible – Parent Refused	Student eligible for special education services; however, parent refused services.
I	Inactive	Student no longer receives special education services (e.g., withdrawal, graduation, dropped out, exiting from Special Education services).
N	Not Eligible	Student is not eligible for special education services
PR	Pre-Referral	Student is receiving intervention services but is not enrolled in special education
Z	Referred	Student has been referred for an evaluation