
Activity 2b: Many Ways of Counting Recommended Grades:2-3

Activity Instructions

- 1. Take one card and respond to the prompt.
- 2. All players explain how they know they got the right answer.
- 3. See if there is another way of grouping the items to double-check your answer.
- 4. For fun, create a new card for other players to count.



Virtual Game Link:

https://jamboard.google.com/d/1SKYyEQksBrnh1lWRbNO6DvjNZ2GNE_y6Cc37o5Ncblg/copy


Family Prompts

- Can you explain what you've done so far? Why did you decide to use this method?
- Can you think of another method that might have worked?
- Is there a more efficient strategy?
- How do you know your answer is accurate?
- How could this problem help you solve another problem?
- Share how you counted so that you can compare strategies.
- Some children will simply count each item, and that's okay.
- Encourage children to group like symbols, so they don't have to count each item.

Activity 2b: Many Ways of Counting Recommended Grades: 2-3

Supporting Materials


How many balls in the playground?






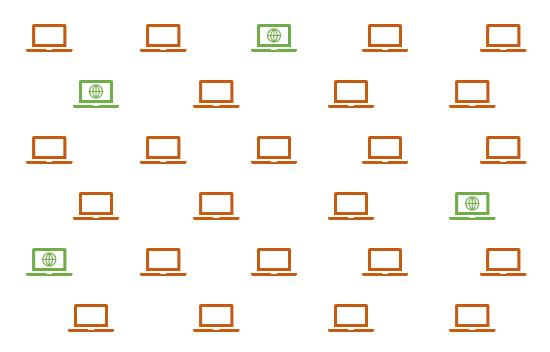
How many crawfish do you see?





How many dots do you see?





Count how many balls in all.



































































