Rev. 4/26/2023

Ownership and History

Standard prepared by:

Ben Riley

Data steward(s)

Lisa Jett, (502) 564-4394, ext.4755

Office(s)

Office of Assessment and Accountability

Revision history

April 26, 2023

Updated Infinite Campus screenshots

June 13, 2022

Updated Infinite Campus screenshots Updated Data Steward

July 23, 2021

Updated Data Steward

Rev. 4/26/2023

Ownership and History1	L
Overview3	3
Section A – Entering a Prior Setting Record4	ŀ

Rev. 4/26/2023

Overview

Description

Kindergarten Prior Settings

The Early Learning Prior Setting tab is required for all grade 00 students receiving the common kindergarten screen.

Regulation citation(s)

- Common Kindergarten Screen regulation:
 - 704 KAR 5:070
- Common Kindergarten Screen Resources:
 - o Kentucky Department of Education Common Kindergarten Entry Screener
 - o Brigance Early Childhood
 - o Kindergarten screen results from prior years

Data use

- Data is used to support school readiness in early childhood settings and school districts
- State reporting (704 KAR 5:070)

Related ad-hoc filters and reports

- State Published Ad Hoc | Student Early Learning Prior Settings:
- For more information regarding this ad hoc, see the <u>State Published Ad Hoc Filters</u> document.

Training

Entering Prior Setting Data:

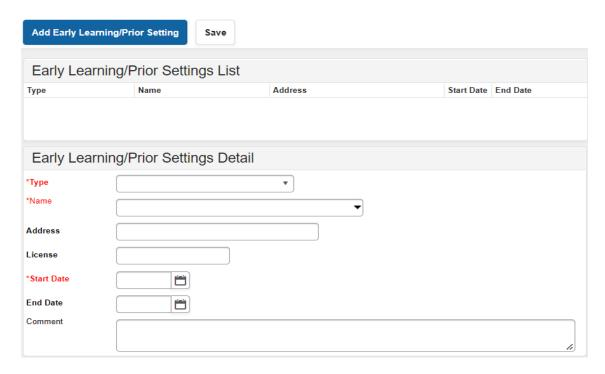
• Prior Settings Training Video

Rev. 4/26/2023

Section A – Entering a Prior Setting Record

Classic View: Student | General | Early Learning Prior Setting

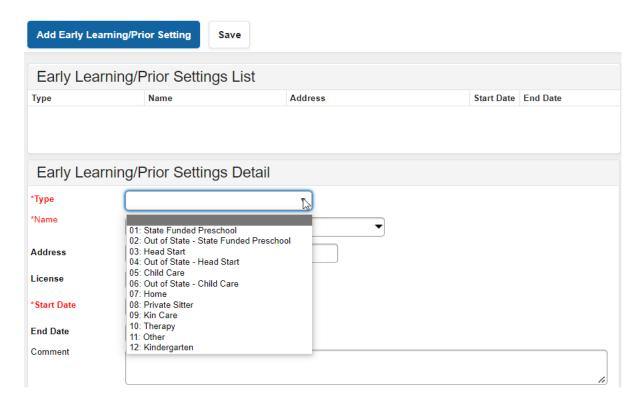
Search Term: Early Learning



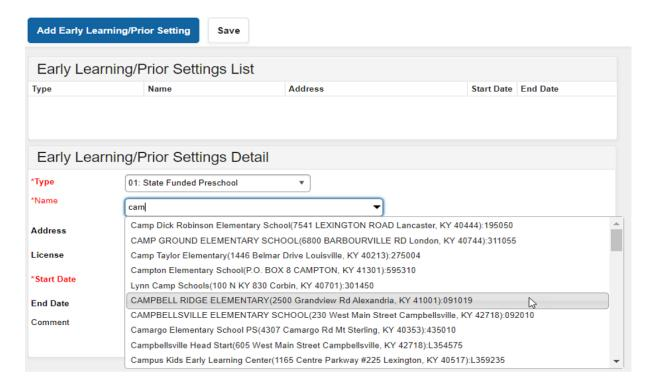
Early Learning/Prior Settings Detail:

Type: This is the type of setting where a student was enrolled during the 12 months prior to entering kindergarten. The Name and Address fields are only required if you select Type: *01: State Funded Preschool, 03: Head Start,* or *05: Child Care*.

Rev. 4/26/2023



Name: This is the name of the early learning facility the student attended during the 12 months prior to entering kindergarten. A list of facility names will appear when the name is typed in the field; select the correct facility from the drop-down menu.



Rev. 4/26/2023

Address: This is the address of the early learning facility. The address will populate once the name has been selected.

License: The license number will populate once the name has been selected. The license number for child care is the license number or certified number provided by the Division of Regulated Child Care. The license number for state funded preschool is the state issued district/school code.

Start Date: Enter the student's start date at the early learning facility. This date is provided by the parent. If the date is unknown, enter the date one year prior to the first instructional day of the academic year.

End Date: If applicable, please enter the date the child last received services from the early learning facility. If the date is unknown, the field may be left blank.

Comments: This field is for the district/school to make additional comments.

^{**}Please note: Districts are required to collect early learning prior settings on students for the 12 months prior to entering kindergarten. This process must be completed with each early learning facility the family reports to the school. A child may have attended multiple early learning facilities and each setting must be entered separately.