

KTS DATA EXCHANGE GUIDANCE DOCUMENT

KENTUCKY DEPARTMENT OF EDUCATION

SPECIAL EDUCATION RECORD VIEW FOR TECHNICAL SCHOOL TEACHERS

FOR THE KTS DATA EXCHANGE

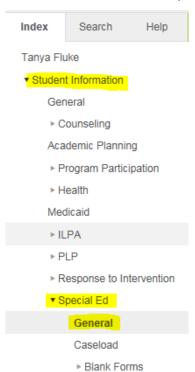
This document guides users through the process to allow technical school teachers to view special education records (IEPs) for their students

SPECIAL EDUCATION RECORD VIEW FOR CTE TEACHERS

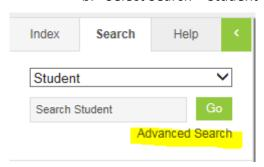
CTE teachers must be added as a Team Member to a student's special education record to enable them view of a student special education record. These instructions will walk a technical school principal through the steps to retrieve a list of special education students, and how to add the technical school teachers as Team Members to the special education records, which will enable view of the student's Individualized Education Program (IEP).

1. Retrieve Active Special Education List

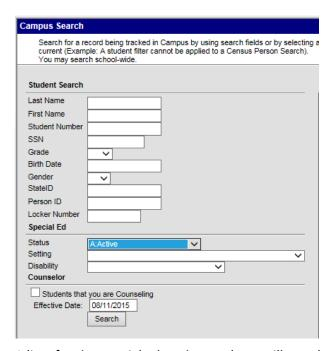
a. Select the Special Ed module



b. Select Search > Student > Advanced Search



c. Upon selection of the Advanced Search tool, the Campus Search box will appear in the main work area of Infinite Campus. Select A:Active from the Status dropdown. The Effective Date should be *on or after the first day of school*. Click Search.

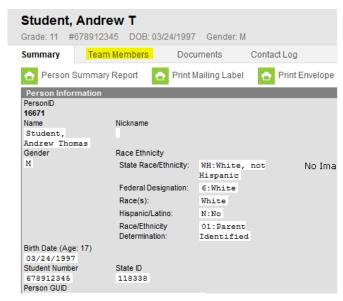


A list of active special education students will populate in the Search Results area, on the left side of the screen. Begin the process of Fetch Classroom Teachers by selecting the first student in the Search Results area.

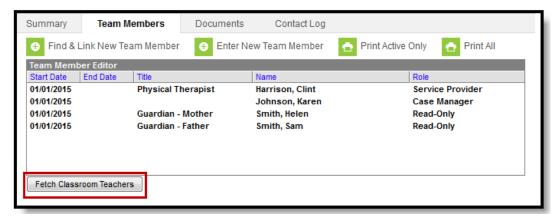
2. Fetch Classroom Teachers

The Fetch Classroom Teachers option adds all of the student's teachers to their team. This option adds each Primary Teacher assigned to a course section in which the student is scheduled to view the student's education plan.

a. Select the first student in the Search Results area to view the student education module, and then select the Team Member tab.



b. Select the "Fetch Classroom Teachers" button at the bottom of the Team Members tab to retrieve the assigned teachers. The page refreshes and the teachers are added. Select Save when finished.



c. Select the next student in the Search Results area to continue. Follow step 2 for each student in the Search Results area. Teachers will now be able to view their student's special education records and IEPs. For questions, email ktssupport@education.ky.gov